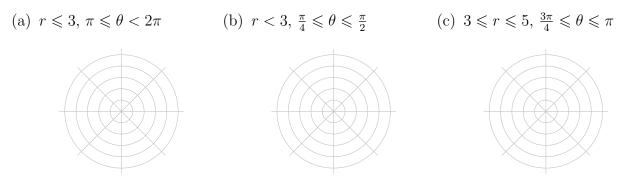
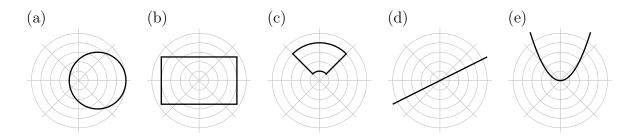
## Worksheet 25

17 April 2018


1. Warm up 1: Draw the regions described by the inequalities in polar coordinates below.



2. Warm up 2: Determine which of the shapes below could come from polar functions of r and which can not. (Bonus: Find the polar functions that have them as graphs.)

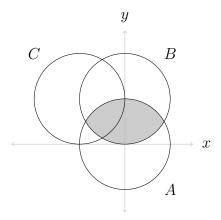


- 3. Consider the polar function  $r = \cos(8\theta) + 3$ .
  - (a) On the polar plot below, draw all the points  $(f(\theta), \theta)$ , for  $\theta = 0, \pi/8, ..., 2\pi$ . That is, draw the values of the function at intervals of  $\pi/8$ .

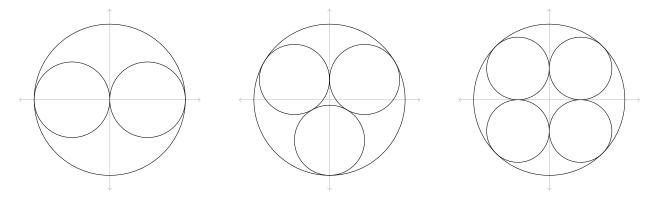


- (b) Connect the dots so that you see what the function looks like.
- (c) What can the coefficient 8 in  $\cos(8\pi)$  be changed to so that  $f(0) \neq f(2\pi)$ ?

4. (a) Describe the three unit circles below as polar equations  $r = f(\theta)$ .



- (b) Find the area inside both A and B (the shaded area) using a polar integral. Be careful with the bounds, make sure you know which parts of the curves you are integrating.
- (c) Find the area inside A but not inside B in the first quadrant.
- (d) Describe the area inside both A and C by an integral, but do not solve the integral.
- 5. Find the areas of the two, three, and four inscribed circles (all inside unit circles) below.



Which collection of inscribed circles covers the most area?